


Static and RF Magnetic Fields – Dealing with the Safety Issues

lain J. Day University of Sussex





Caveats



• I'm not an expert at this, my experience only

• Brought up by our Safety Office

• Local Interpretations may differ

Outline

- Static Fields
 - Obvious hazard in NMR (and MS) labs
 - MRI has similar (worse?) issues

- RF Fields
 - Less obvious
 - Safety Offices starting to be interested

Static Magnetic Fields

- Obvious hazard in NMR (and some MS) labs
- Serious hazard due to stray field:
 - Pacemakers
 - Medical implants
 - E.g. stents, plates, screws, staples etc
 - Artificial limbs
- Other hazards
 - Hearing aids
 - Credit cards / access cards etc
 - Building services e.g. water pipes, electrical services

Who has access?

- Facility staff
- Trained users
- Undergraduate students?
- Building services?
- Cleaners?
- Service engineers?
- Workmen?


Risks

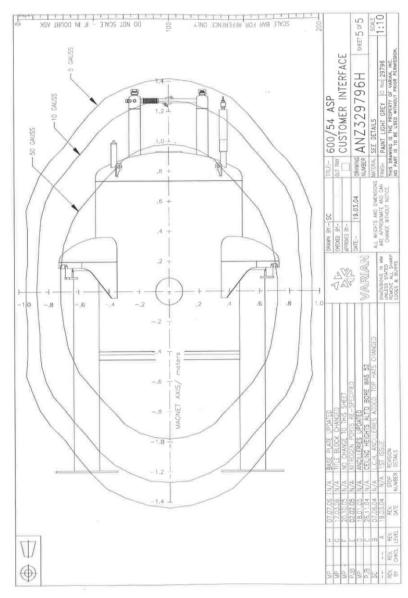
- Facility staff
 - Overfamiliarity with instruments???
 - Dewars (should be non-magnetic!)
 - Tools
- Chemists
 - E.g. spatula in pocket
- Cleaners
 - E.g. floor polisher!



Information

- Stray field plots
 - Magnet manuals
 - Vendor





Information

- Signage
 - Lab doors



– 5G line marked within the lab



Mitigation of Risk

- Training of users
 - Medical questions "do you have a pacemaker or any medical implants?
 - Record of training / standardised questions
- Issue reduced by shielded magnets
 - Though dB/dr increases rapidly!
 - Mainly issue for facility staff and service engineers
- Use of autosamplers

– No need to enter 5G line for most users

RF Fields

- Recently brought up by our safety office
- Not really thought about before
- "Everything is connected up correctly, should be fine"
- Some information in vendor manuals
 - Varian "Installation and Planning Guide"
 - Presumably Bruker / Jeol similar?

Spectrometer System and NMR Experiment	Frequency (MHz)	<i>RF at Probe</i> (<i>mW/cm</i> ²)	<i>RF at Amplifier</i> (<i>mW/cm</i> ²)	IEEE/ANSI C95.1-1991
600-MHz				
Carbon observe	150	0 E-field	0 E-field	1.0 E-field
tpwr=58 pulse		0 H-field	0 H-field	1.0 H-field
Carbon observe	150	0 E-field	0 E-field	1.0 E-field
tpwr=63 pulse, 50-ohm load		0 H-field	0 H-field	1.0 H-field
Proton observe	600	0 E-field	0 E-field	2.0 E-field
tpwr=63 pulse		0 H-field	0 H-field	2.0 H-field
Proton observe	600	0 E-field	0.05 E-field	2.0 E-field
tpwr=63 pulse, 50-ohm load		0 H-field	0.05 H-field	2.0 H-field
500-MHz				
Carbon observe tpwr=63, dpwr=63 pulse terminated	125	0 E-field 0.05 H-field	0 E-field 0.01 H-field	1.0 E-field 1.0 H-field
Carbon observe	125	0.01 E-field	0.05 E-field	1.0 E-field
tpwr=63 pulse, 50-ohm load		0.2 H-field	0.02 H-field	1.0 H-field
Proton observe	500	0.25 E-field	0.05 E-field	1.7 E-field
tpwr=63 pulse		0.25 H-field	0.05 H-field	1.7 H-field
Proton observe	500	0.25 E-field	0.05 E-field	1.7 E-field
tpwr=63 pulse, 50-ohm load		0.25 H-field	0.05 H-field	1.7 H-field
400-MHz				
Cross-polarization	75	0.005 E-field	0 E-field	1.0 E-field
300 W, 2 ms pulse		0.05 H-field	0.005 H-field	1.8 H-field
Cross-polarization	300	0.1 E-field	0 E-field	1.0 E-field
100 W, 20 ms pulse		0.1 H-field	0 H-field	1.0 H-field
CMA amplifier				
Cross-polarization	75	0.005 E-field	0 E-field	1.0 E-field
300 W, 2 ms pulse		0.05 H-field	0.005 H-field	1.8 H-field
Cross-polarization	300	0.1 E-field	0 E-field	1.0 E-field
100 W, 20 ms pulse		0.1 H-field	0 H-field	1.0 H-field

 Table 15. Results of RF Emissions Tests on Varian NMR Equipment

RF Fields

- "Control of Electromagnetic Fields at Work Regulations 2016"
- A statutory instrument
 - i.e. a piece of secondary legislation
 - Refers to the Health and Safety at Work Act 1974
- Defines:
 - Action Levels (AL)
 - Exposure Limit Values (ELV)
- Exemptions for MRI (!)

MRI Exemption

- 4.—(1) Subject to paragraphs (2) and (3), an employer must ensure that employees are not exposed to electromagnetic field levels in excess of the ELVs.
- (3) Paragraph (1) does not apply in relation to

. . .

- the development, testing, installation, use and maintenance of, or research related to, magnetic resonance imaging equipment for patients in the health sector, where
 - (i) the exposure of employees to electromagnetic fields is as low as is reasonably practicable; and
 - (ii) employees are protected against any health effects and safety risks related to that exposure.

http://www.legislation.gov.uk/uksi/2016/588/pdfs/uksi_20160588_en.pdf

So what does the SI say?

- Employers must ensure that employees are not exposed above ELVs
- Employer must make a suitable assessment of the levels of magnetic fields
- Employer must make a suitable action plan to ensure compliance
- Employer must make a suitable and sufficient risk assessment

Action Levels

Table AL1 – ALs for exposure to electromagnetic fields from 1 Hz to 10 MHz

Frequency range	External electric field strength Low ALs (E) [Vm ⁻¹]	External electric field strength High ALs (E) [Vm ⁻¹]	
$1 \leq f < 25 Hz$	2.0×10^{4}	2.0×10^{4}	
$25 \le f < 50 Hz$	$5.0 \times 10^{5}/f$	2.0×10^{4}	
$50 \text{ Hz} \le f < 1.64 \text{ kHz}$	$5.0 \times 10^{5}/f$	$1.0 \times 10^{6}/f$	
$1.64 \leq f < 3 \text{ kHz}$	$5.0 \times 10^{5}/f$	6.1×10^2	
$3 \text{ kHz} \le f \le 10 \text{ MHz}$	1.7×10^2	6.1×10^2	
Exposure levels not exceeding	Tables ELV2 and ELV3		
the ALs will be compliant			
with:			

http://www.legislation.gov.uk/uksi/2016/588/pdfs/uksi_20160588_en.pdf

More Information

- SI is hard going and written in "legalese"
- So, HSE published "Electromagnetic Fields at Work" a guide to the regulations
- Much more information and readible

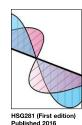
HSE

Health and Safety Executive

Page 1 of 32

Electromagnetic fields at work

A guide to the Control of Electromagnetic Fields at Work Regulations 2016



Employers have a duty to take reasonable steps to prevent harm in the workplace and this duty includes considering any risks arising from exposure to electromagnetic fields (EMFs).

This guidance explains an employer's duties under the Control of Electromagnetic Fields at Work Regulations 2016 and will also be useful to others with responsibilities for health and safety such as employee and safety representatives, It explains what an EMF is, what the law says and how to assess employees' potential exposure to EMFs with reference to 'action levels' and 'exposure limit values'.

http://www.hse.gov.uk/pubns/priced/hsg281.pdf

Electromagnetic fields at work

HSE Guide

- Information on:
 - Health effects at various frequencies
 - Typical sources (not just NMR!)
 - Exposure limits
 - Record keeping requirements
 - Risk assessments requirements
 - Flow charts for risk assessment

More recently

Radiation Protection Dosimetry (2017), pp. 1-10

doi:10.1093/rpd/ncx058

OCCUPATIONAL EXPOSURE OF NMR SPECTROMETRISTS TO STATIC AND RADIOFREQUENCY FIELDS

Tania Berlana^{1,*} and Alejandro Úbeda² ¹Servicio Prevención, Ministerio de Energía, Turismo y Agenda Digital, 28047 Madrid, Spain ²Servicio BEM, Hospital Ramón y Cajal—IRYCIS, 28034 Madrid, Spain

*Corresponding author: tania.berlana@gmail.com

Received 15 March 2017; revised 8 April 2017; editorial decision 11 April 2017; accepted 13 April 2017

- Study of 19 spectrometer installations
- Mix of shielded and unshielded
- Static and RF fields measured

More recently



- Exposure to static field depends on proximity and action
 - E.g. greater exposure tuning probe (called shimming in paper!) than sample insertion
- Measurement of RF fields below LOD for instrumentation used
 - Makes sense if RF path is correctly terminated
 Don't really want to pulse on an open circuit cable
- MRI may have have greater exposure due to greater access to bore / coil region

So what now?

- From our safety office:
 - Exposure to electromagnetic fields will come under non-ionising radiation policy
 - Maintain record of trained users
 - Standardise medical questions for all users
 - Record assessment of static and RF fields in risk assessment for facility
 - Reference to Berlana and Ubeda sufficient for present assessment requirements

Related links

http://www.legislation.gov.uk/uksi/2016/588/pdfs/uksi 20160588 en.pdf

http://www.hse.gov.uk/pubns/priced/hsg281.pdf

https://doi.org/10.1093/rpd/ncx058